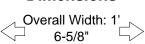
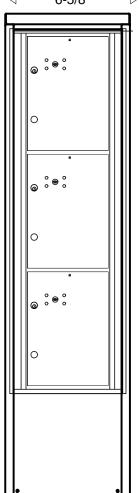
Elevation Dimensions





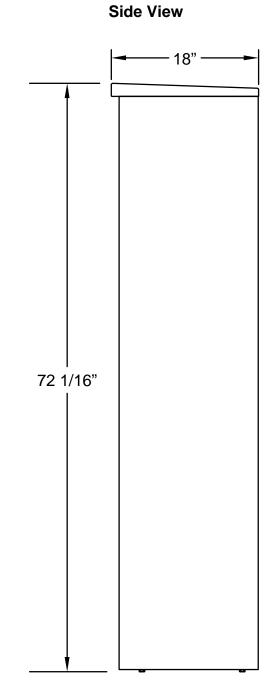
4C15S-3P-D

U.S. MAIL SUPPLY

America's Mailbox Headquarters

262-782-6510 Toll Free: 800-571-0147

1553 E. Racine Ave. Waukesha, WI 53186



- 1. Models Used: (1)4C15S-3P-D
- 2. Installation: depot
- 3. 4C Finish: tbd, Depot Color: tbd
- 4. Locks: Standard
- **5. Door ld:** tbd
- 6. Matching Standard Attached Trim

Florence versatile™ 4C Mailbox Suites

Florence 4C mailboxes are USPS approved. Your installation/layout must also meet a 1:5 parcel locker to mailbox ratio and installation requirements (see next page) if serviced by the U.S. Postal Service. Please contact your local Post Office© if you have any compliance questions re: your specific project.

DO NOT SCALE OFF DRAWING

4C DOOR SIZES

5 High parcel: 17" H x 12" W

PROJECT NAME: USMS

PROJECT NAME: USMS

PROJECT NAME: USMS

DRAWN BY:

DATE: 12-29-2020

P.O. NO:

SCALE: NONE

DRAWING NO.

WEB-168149

PROJECT NAME: USMS

DRAWN BY:

DRAWN BY:

PROJECT NAME: USMS

PROJECT NAME: USMS

DRAWN BY:

PROJECT NAME: USMS

PROJECT NAME: USMS

DRAWN BY:

DATE: 12-29-2020

PROJECT NAME: USMS

PROJECT NAME: USMS

PROJECT NAME: USMS

DRAWN BY:

SCALE: NONE

DRAWN BY:

SCALE: NONE

DRAWN BY:

SCALE: NONE

DRAWN BY:

DRAWN BY:

SCALE: NONE

DRAWN BY:

SCALE: NONE

DRAWN BY:

DRAWN BY:

SCALE: NONE

DRAWN BY:

DRAWN BY:

SCALE: NONE

DRAWN BY:

DRAWN BY:

SCALE: NONE